# Tuberculosis surveillance and monitoring in Europe 2016



## **France**

Total population on 1 January 2014 by EUROSTAT: 65 835 579

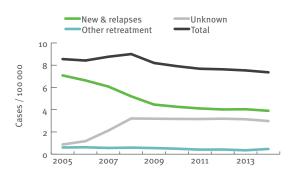
Tuberculosis case notifications, 2014			
Total number of cases	4	4845	
Notification rate per 100 000	7.4		
New* & relapses	4535		
New* & relapses notification rate per 100 000	6.9		
Pulmonary	3524	(72.7%)	
of which microscopy-positive	1739	(49.3%)	
of which laboratory confirmed	1998	(56.7%)	
Laboratory-confirmed TB cases	2 518	(52.0%)	
Mean age of new native TB cases	45.8	45.8 years	
Mean age of new foreign TB cases	39.9	39.9 years	
Foreign origin of all TB cases	2692	(55.6%)	
New (not previously treated)	4535	(93.6%)	

<sup>\*</sup> Cases with unknown previous treatment included in new cases.

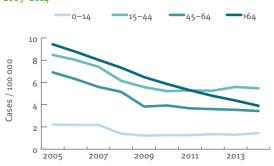
#### Drug resistance surveillance & TB-HIV co-infection, 2014 Completeness of DRS data\* Completeness of HIV data\* Case-linked data reporting No Cases with DST results 4235 Estimated MDR N, (best-low-high) 56-34-77 Pulmonary MDR cases (3.6%) 72 of which XDR cases Notified MDR 111 (2.6%) of which XDR cases (12.6%) TB cases tested for HIV HIV-positive TB cases of these on antiretroviral therapy

# Treatment outcome monitoring Data not available

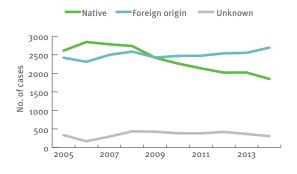
Tuberculosis notification rates by treatment history, 2005–2014



## New and relapsed TB cases – notification rates by age group, 2005–2014



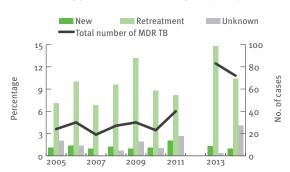
### Tuberculosis cases by geographical origin, 2005-2014



TB-HIV co-infection, 2006-2014

Data not available

## MDR TB cases by previous treatment history, 2005-2014



Treatment outcome, new culture-confirmed pulmonary TB cases, 2004–2013

Data not available

Source: European Centre for Disease Prevention and Control/WHO Regional Office for Europe. Tuberculosis surveillance and monitoring in Europe 2016. Stockholm: ECDC; 2016

 $<sup>^{\</sup>star}$  National coverage 100% or culturing 90%, C+/All TB cases 50%, DST done for C+ 75%, EQA 95%.

<sup>\*\*</sup> More than 50% of TB cases tested for HIV.