Tuberculosis surveillance and monitoring in Europe 2019





2017 data

Luxembourg

TB case notifications, 2017

Total number of cases	32	
Notification rate per 100 000	5.4	
New ^a and relapses	32	
New ^a and relapses notification rate per 100 000	5.4	
Pulmonary	24	(75.0%)
of which microscopy-positive	8	(33.3%)
of which laboratory-confirmed	21	(87.5%)
Laboratory-confirmed TB cases	23	(71.9%)
Mean age of new native TB cases	-	years
Mean age of new foreign TB cases	-	years
Foreign origin of all TB cases	25	(78.1%)
New (not previously treated)	32	(100.0%)

^a Cases with unknown previous treatment included in new cases.

Drug resistance surveillance and TB/HIV coinfection, 2017

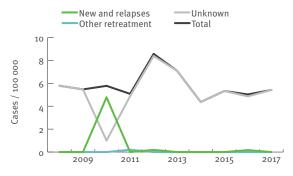
Completeness of DRS data ^a	Yes	
Completeness of HIV datab	No	
Case-linked data reporting	Yes	
Cases with DST results	23	(100.0%)
Estimated RR-TB among notified pulmonary cases N, (best-low-high)	1-0-1	
Pulmonary MDR-TB cases notified	1	(4.8%)
of which XDR-TB cases	0	-
Notified MDR-TB	1	(4.3%)
of which XDR-TB cases	0	-
TB cases tested for HIV	3	(9.4%)
HIV-positive TB cases	1	(18.5%)
of these on ART	-	-

 $[^]a$ National coverage 100% or culturing \ge 90%, C+/all TB cases > 50%, DST done for C+ > 75%, EQA \ge 95%. b More than 50% of TB cases with reported HIV status.

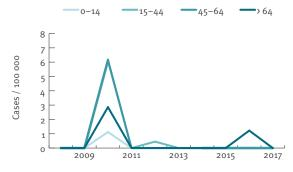
Treatment outcome monitoring

Data not available

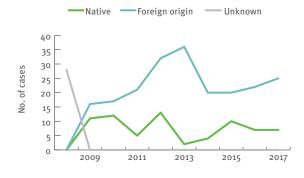
TB notification rates by treatment history, 2008-2017



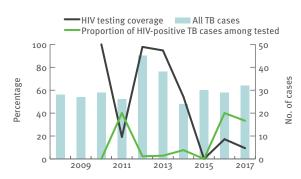
2008-2017



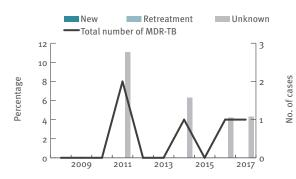
TB cases by geographical origin, 2008-2017



TB/HIV coinfection, 2008-2017



MDR-TB cases by previous treatment history, 2008-2017



Treatment outcome, new culture-confirmed pulmonary TB cases,

Data not available

New and relapsed TB cases - notification rates by age group,